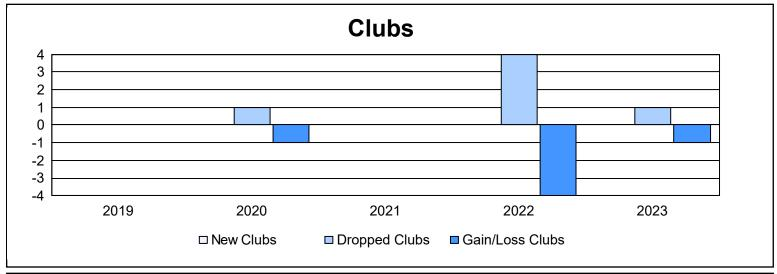
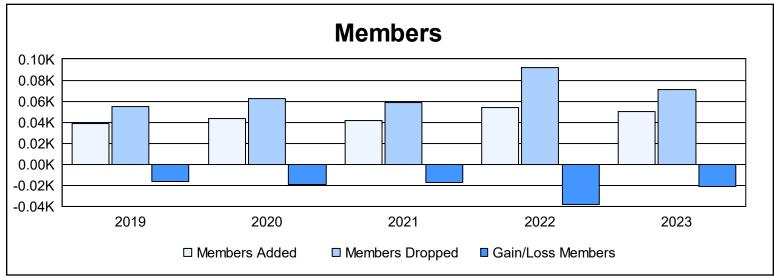
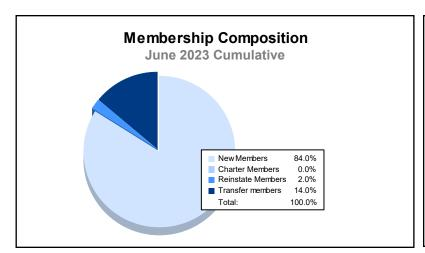
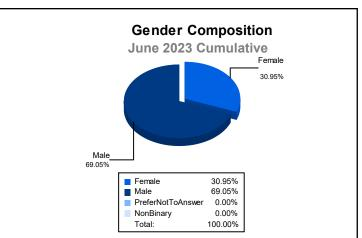
District 14 W As of June 2023 Cumulative

Year	New Clubs	Dropped Clubs	Gain/ Loss Clubs	New Members	Charter Members	Reinstate Members	Transfer Members	Total Member Added	Total Members Dropped	Gain/ Loss Members
2018-2019	0	0	0	35	0	4	0	39	55	-16
2019-2020	0	1	-1	41	0	1	1	43	62	-19
2020-2021	0	0	0	41	0	0	1	42	59	-17
2021-2022	0	4	-4	48	0	1	5	54	92	-38
2022-2023	0	1	-1	42	0	1	7	50	71	-21
Average	0	1	-1	41	0	1	3	46	68	-22









MBR0065 Page 2 of 2 10/6/2023 2:51:27PM